BULKERS



Disclaimer



This presentation (the "**Presentation**") has been prepared by 2020 Bulkers Ltd. (the "**Company**") with data as of September 21, 2023 solely for information purposes. The Presentation does not constitute any recommendation to buy, sell or otherwise transact with any securities issued by the Company.

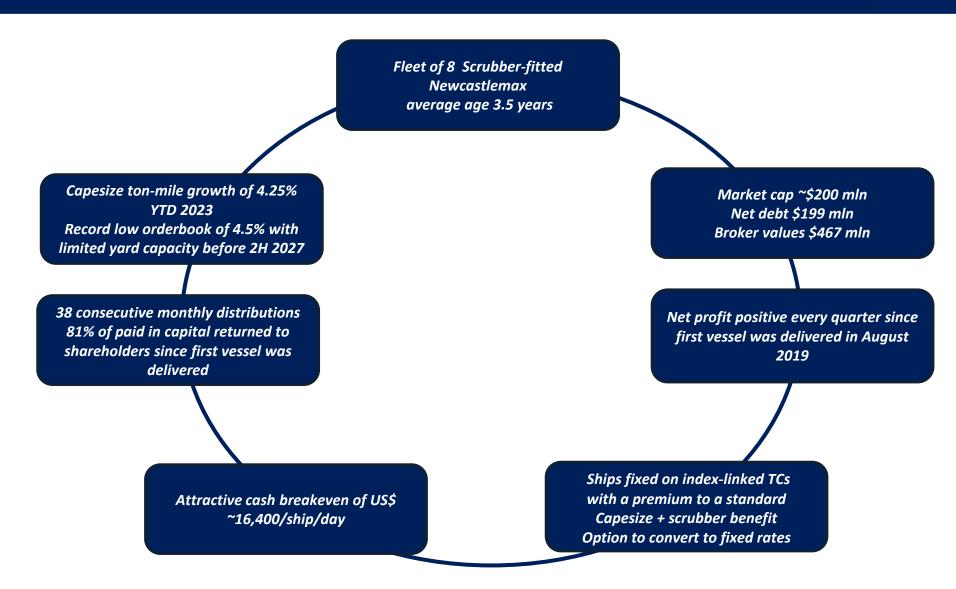
No representation, warranty or undertaking, express or implied, is made by the Company and no reliance should be placed on the fairness, accuracy, completeness or correctness of the information or the opinions contained herein. The Company shall have no responsibility or liability whatsoever (for negligence or otherwise) for any loss arising from the use by any person or entity of the information set forth in the Presentation. All information set forth in the Presentation may change materially and without notice. In making the Presentation public the Company undertakes no obligation to provide additional information or to make updates thereto. The information set forth in the Presentation should be considered in the context of the circumstances prevailing at the date hereof and has not been and will not be updated to reflect material developments which may occur after such date unless specifically stated in such update(s).

Matters discussed in the Presentation include "forward looking statements". "Forward looking statements" are statements that are not historical facts and are usually identified by words such as "believes", "expects", "anticipates", "intends", "estimates", "will", "may", "continues", "should" etc. These "forward looking statements" reflect the Company's beliefs, intentions and current expectations concerning, among other things, the Company's results, financial condition, liquidity position, prospects, growth and strategies. "Forward looking statements" include statements regarding: objectives, goals, strategies, outlook and growth prospects, future plans, events or performance and potential for future growth, liquidity, capital resources and capital expenditures, economic outlook and industry trends, developments in the Company's market, the impact of regulatory initiatives and the strength of the Company's competitors. "Forward looking statements" involve risks and uncertainties because they relate to events and depend on circumstances that may or may not occur in the future. The "forward looking statements" included herein are based upon various assumptions, many of which, in turn, are based upon further assumptions. This includes, without limitation, the Company's review of historical operating trends, data contained in the Company's records and data available from third parties. Although the Company believes that these assumptions were reasonable when the relevant statements were made, they are inherently subject to significant known and unknown risks, uncertainties, contingencies and other factors which are difficult or impossible to predict and which are beyond the Company's control. "Forward looking statements" are not guarantees of future performance and such risks, uncertainties, contingencies and other important factors which are inherent thereto could cause the actual results of operation, financial condition and liquidity position of the Company or the industry in which it operates to differ materia

The Presentation and the information contained herein does not constitute or form a part of and should not be construed as an offer for sale or subscription or of solicitation or invitation of any offer to subscribe for or purchase any securities issued by the Company.



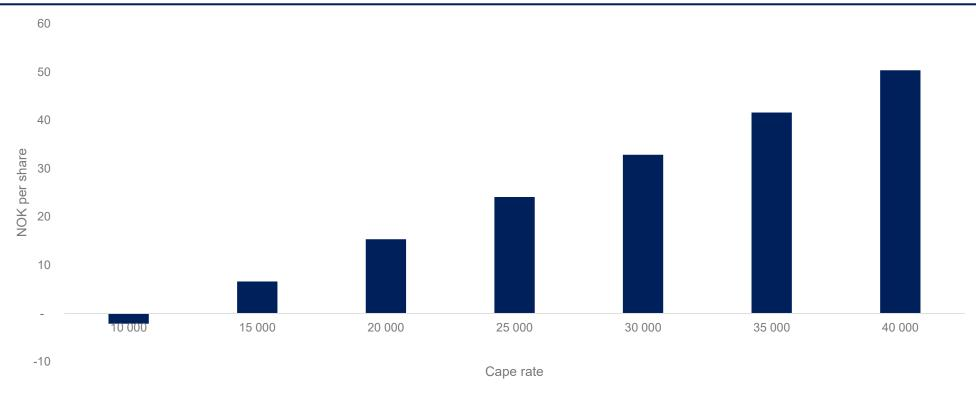












Average Capesize rate last 20 years is \$33,500 per day²⁾

Oct - Dec 2023 Capesize FFA curve is ~US\$ 17,000 per day³⁾

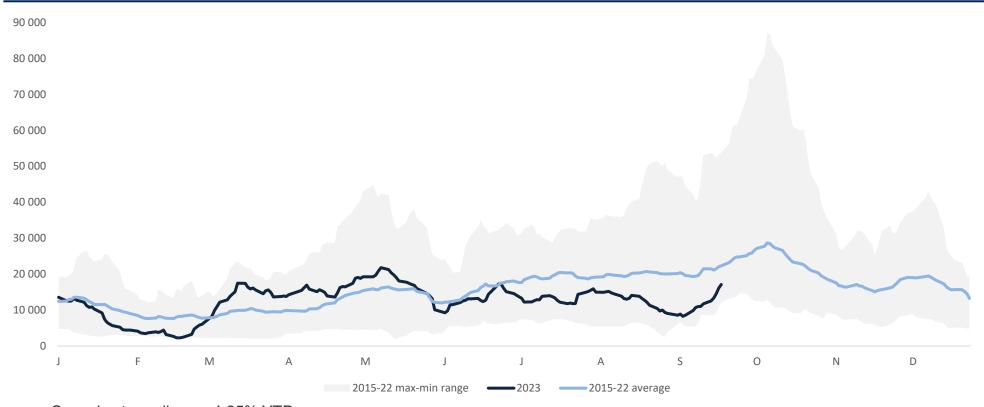
¹⁾ Indicative calculation based on current operating budgets, vessel employment, FX rates and fuel prices. Actual results may deviate.

²⁾ Baltic 4TC until Feb 2014 - Baltic 5TC from Feb 2014 until today

³⁾ All data and assumptions as of 20 September 2023

Market review

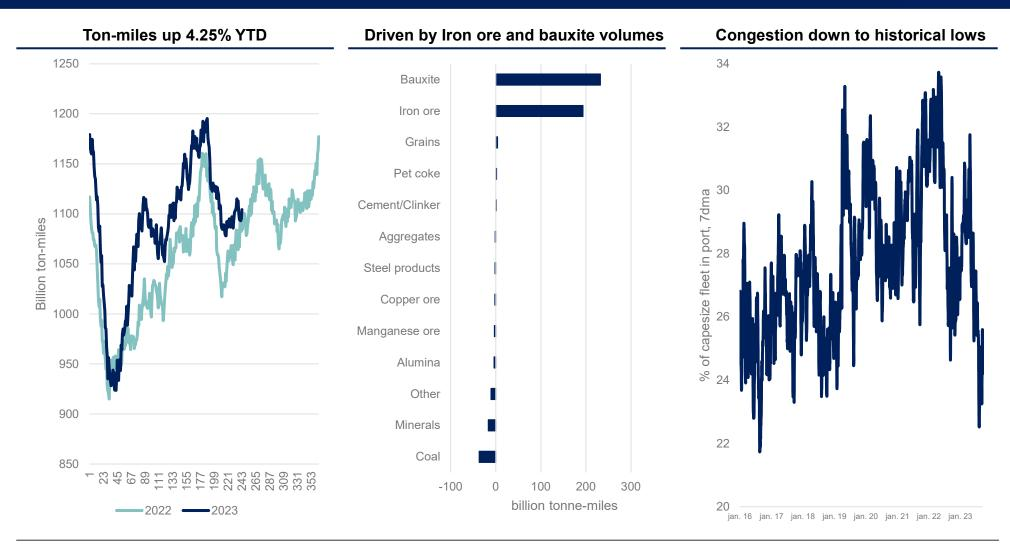




- Capesize ton-miles up 4.25% YTD
- Demand growth offset by unwinding of congestion to historically low levels
- Entering peak season for iron ore and bauxite exports



Capesize demand is up, but offset by congestion unwinding



Source: Arrow Shipbroking Group, Shipping intelligence network

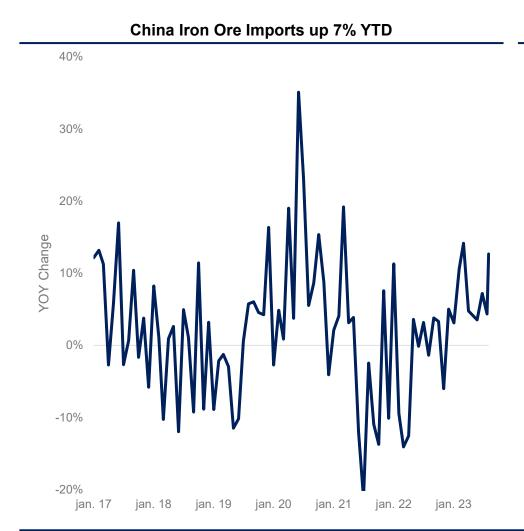
Steel market



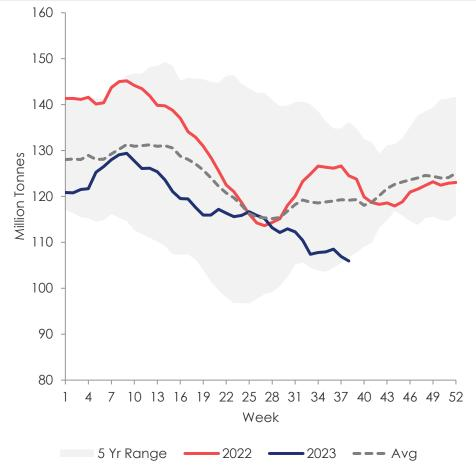


Source: Shipping Intelligence Network



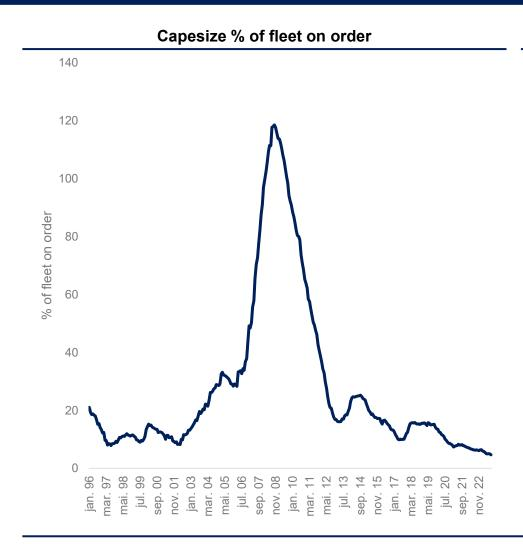


Iron Ore inventories at seasonal lows



Favorable supply outlook





Limited yard capacity

- Limited yard capacity before 2027 for Capesize / Newcastlemax
- Pricing ~\$70 mill for a Newcastlemax with scrubber
- Tightening payment terms

Sources: Shipping intelligence weekly.