# Second Se

## 2020 Bulkers Ltd.

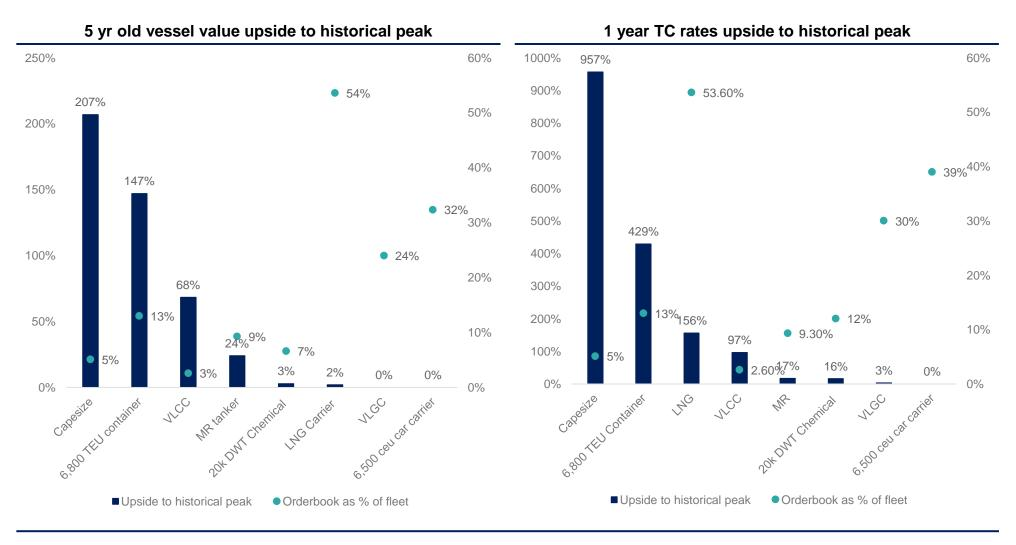
Company Presentation – Non-Deal Roadshow November 30, 2023 This presentation (the "**Presentation**") has been prepared by 2020 Bulkers Ltd. (the "**Company**") and is made November 30, 2023 solely for information purposes. The Presentation does not constitute any recommendation to buy, sell or otherwise transact with any securities issued by the Company.

No representation, warranty or undertaking, express or implied, is made by the Company and no reliance should be placed on the fairness, accuracy, completeness or correctness of the information or the opinions contained herein. The Company shall have no responsibility or liability whatsoever (for negligence or otherwise) for any loss arising from the use by any person or entity of the information set forth in the Presentation. All information set forth in the Presentation may change materially and without notice. In making the Presentation public the Company undertakes no obligation to provide additional information or to make updates thereto. The information set forth in the Presentation should be considered in the context of the circumstances prevailing at the date hereof and has not been and will not be updated to reflect material developments which may occur after such date unless specifically stated in such update(s).

Matters discussed in the Presentation include "forward looking statements". "Forward looking statements" are statements that are not historical facts and are usually identified by words such as "believes", "expects", "anticipates", "intends", "estimates", "will", "may", "continues", "should" etc. These "forward looking statements" reflect the Company's beliefs, intentions and current expectations concerning, among other things, the Company's results, financial condition, liquidity position, prospects, growth and strategies. "Forward looking statements" include statements regarding: objectives, goals, strategies, outlook and growth prospects, future plans, events or performance and potential for future growth, liquidity, capital resources and capital expenditures, economic outlook and industry trends, developments in the Company's market, the impact of regulatory initiatives and the strength of the Company's competitors. "Forward looking statements" include herein are based upon various assumptions, many of which, in turn, are based upon further assumptions. This includes, without limitation, the Company's review of historical operating trends, data contained in the Company's records and data available from third parties. Although the Company believes that these assumptions were reasonable when the relevant statements were made, they are inherently subject to significant known and unknown risks, uncertainties, contingencies and other factors which are difficult or impossible to predict and which are beyond the Company's control. "Forward looking statements" are not guarantees of future performance and such risks, uncertainties, contingencies and other inportant factors which are inherent thereto could cause the actual results of operation, financial condition and liquidity position of the Company or the industry in which it operates to differ materially from those results which, expressed or implied, are contained herein. No representation to the effect that at any of the "forward looking statements" or forecast

The Presentation and the information contained herein does not constitute or form a part of and should not be construed as an offer for sale or subscription or of solicitation or invitation of any offer to subscribe for or purchase any securities issued by the Company.

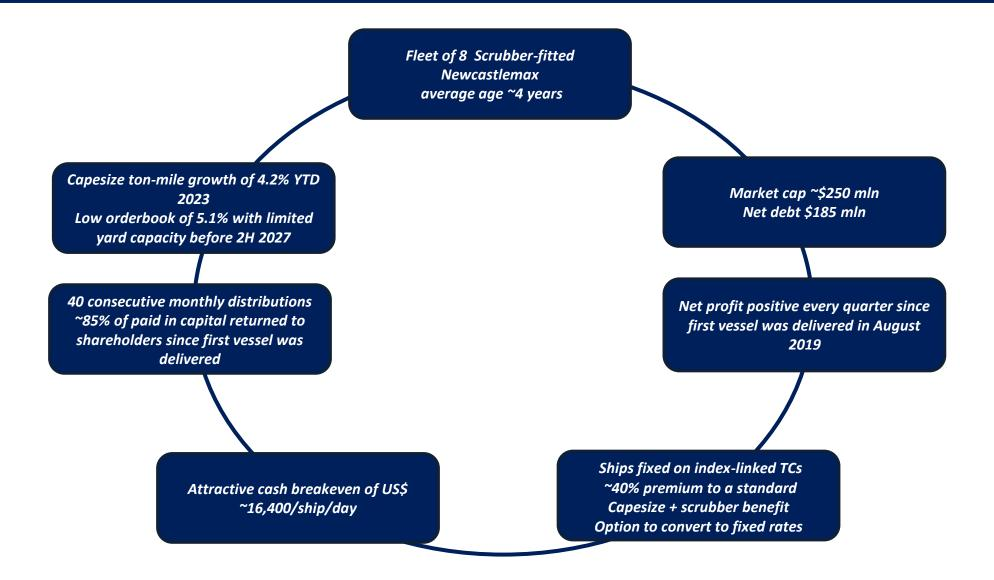
# Drybulk values and rates have significant upside to historical levels



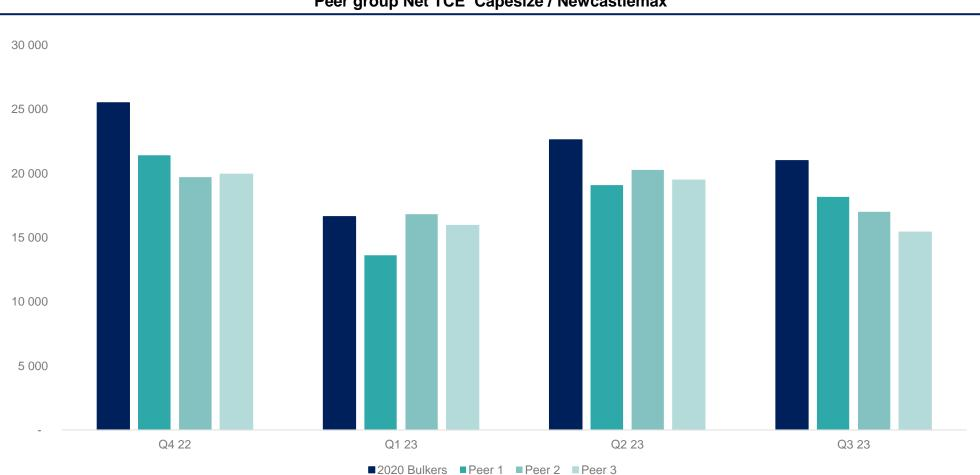
Source: Shipping Intelligence Network

#### 2020 Bulkers Investment Case

# **≋BULKERS**



## Premium assets with strong commercial performance

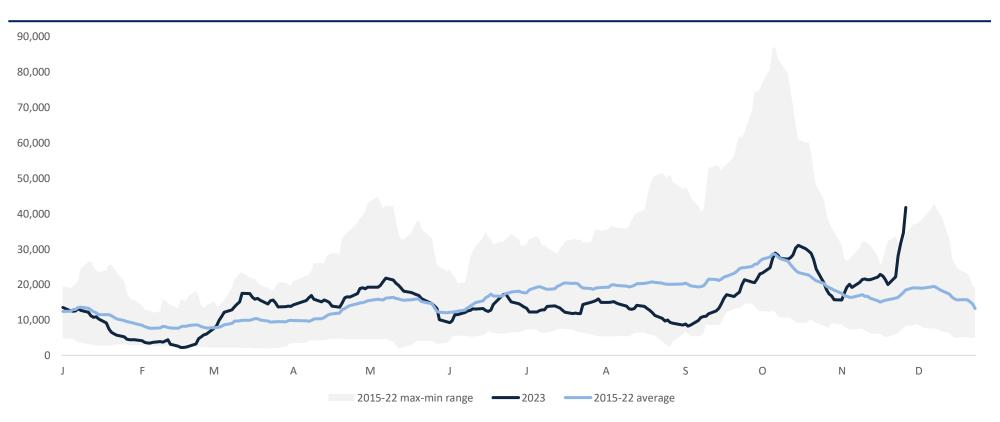


Peer group Net TCE Capesize / Newcastlemax

Source: Company reports

**BULKERS** 

#### Market review

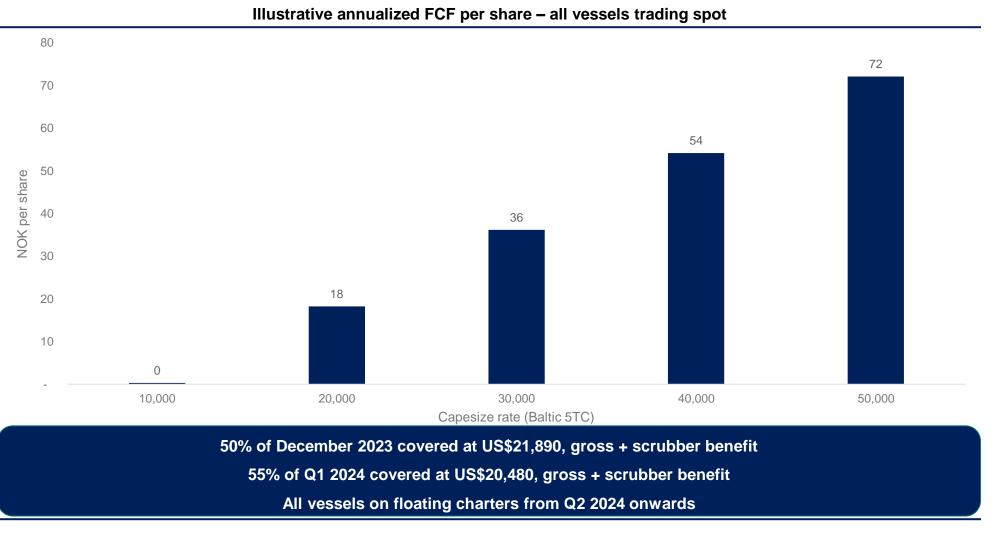


Capesize ton-miles growing 4.2% YTD

• Demand growth in Q3 was offset by unwinding of congestion to historically low levels

# **ଛBULKERS**

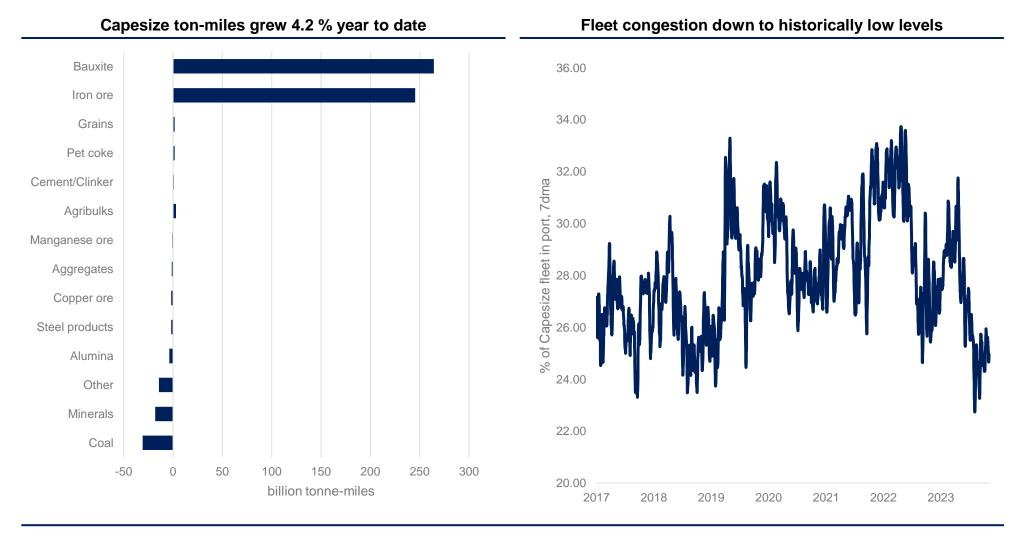
## Our dividend potential is significant



1) Indicative calculation based on current operating budgets, vessel employment, FX rates and fuel prices. Actual results may deviate.

# **≋BULKERS**

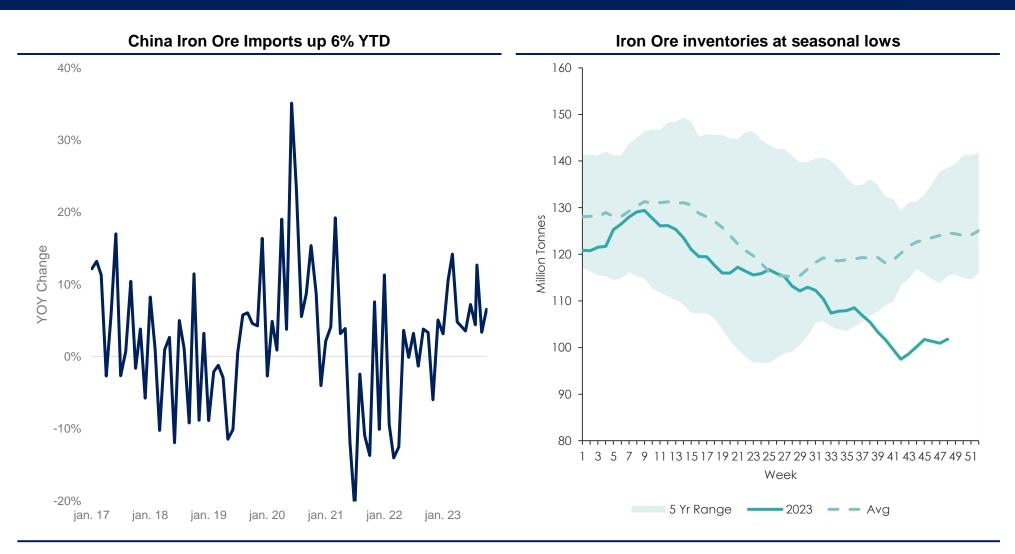
## Capesize trade growth and fleet productivity



Source: Arrow Shipbroking, Shipping Intelligence Network

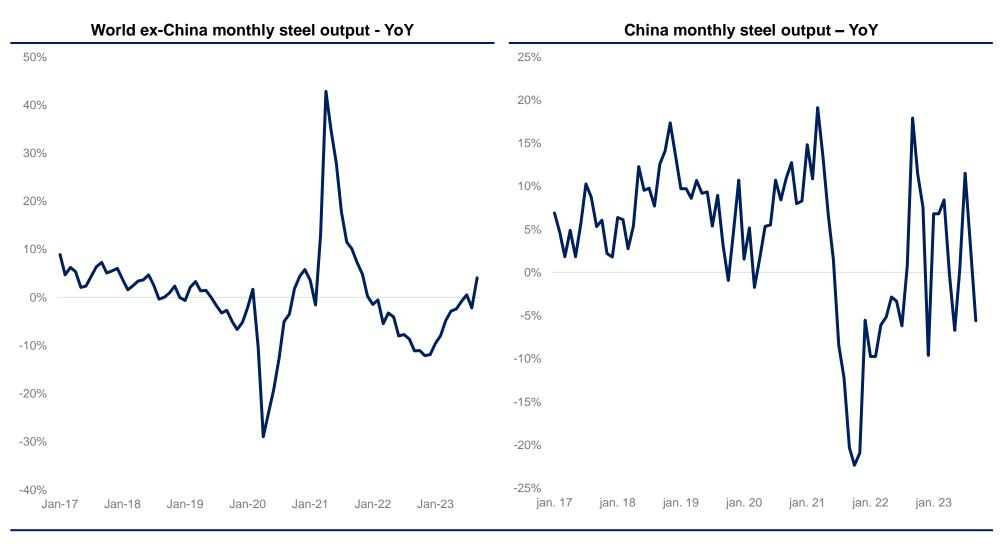
### Iron Ore





# **≋BULKERS**

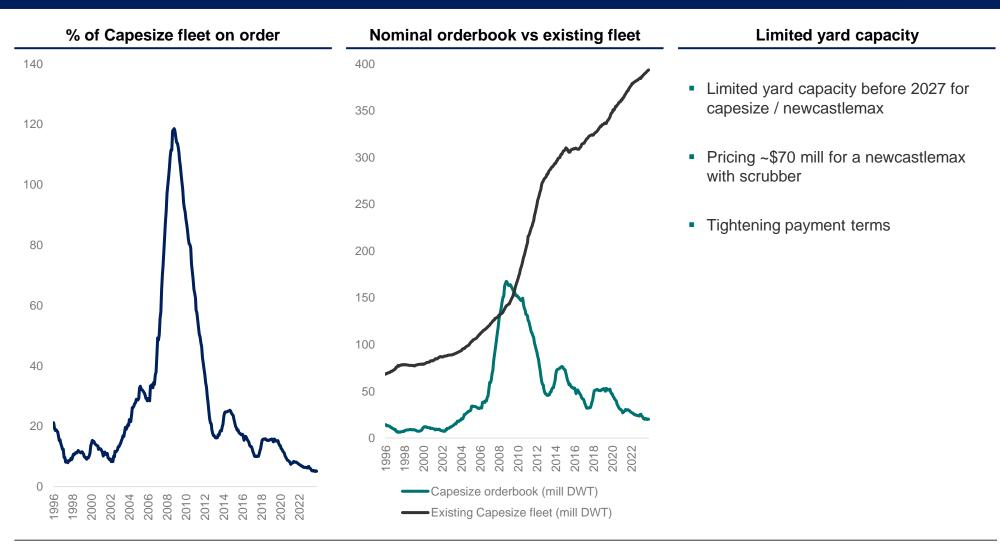
### Steel market



Source: Shipping Intelligence Network

## Favorable supply side dynamics

# **≋BULKERS**



Source: Shipping Intelligence Network